Release of 2017 Annual Operating Results

March 2018



Disclaimer



A

This information was prepared by China CITIC Bank Corporation Limited (hereinafter referred to as "the Bank") and is not independently verified. The information as it is should be read in conjunction with the Bank's 2017 Annual Report (Chinese version). In case of any discrepancy between the two, the information disclosed by the Bank's 2017 Annual Report (Chinese version) shall prevail. This information does not constitute any explicit or implicit presentation or guarantee, neither shall it be relied upon for accuracy, fairness or completeness of information. No part of this information may constitute or be used as the foundation or basis for any contract, commitment or investment decision. The Bank or any of its branches, sub-branches, affiliates, advisors or representatives shall not be held liable for any losses arising whatsoever from any information expressed or contained herein.

This information may contain "forward-looking statements" that involve risks and uncertainties. Such statements were made on the basis of existing expectations, assumptions and forecasts about the industry where the Bank operates in. Such statements usually contain "will", "may", "expect", "forecast", "plan", "project" and other words similar in meanings. Unless otherwise required by law, the Bank undertakes no duty to update the forward-looking statements to reflect subsequent events or circumstances or to make corresponding changes to its expectations. Although the Bank believes that the expectations set out in these forward-looking statements are reasonable, it shall not be assumed that its forecasts will be proven to be correct in the future. Investors are cautioned that actual results may differ from the forecasts, and as such should not rely on any forward-looking statements expressed herein.



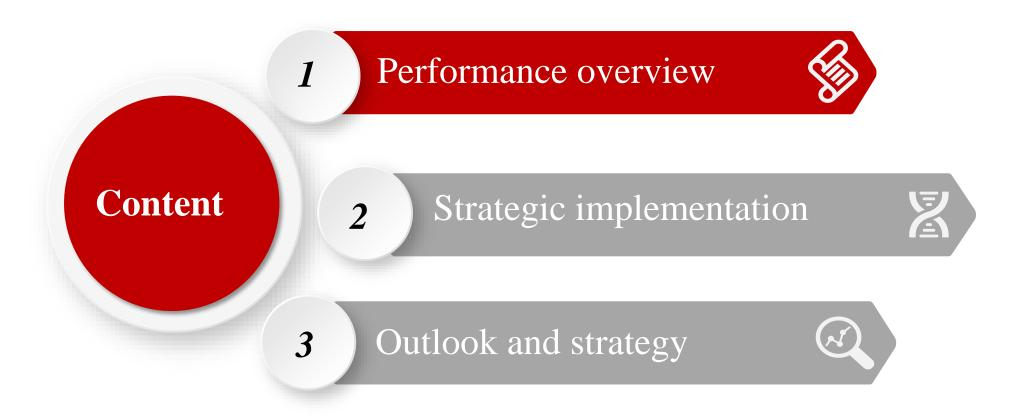
This information does not constitute or form any part of the solicitation or invitation to any offer to sell or issue of the Bank's securities or to any offer to purchase or subscribe for any securities of any branch, sub-branch or related party of the Bank or under any jurisdiction. By attending this presentation, investors yourselves shall take full and complete responsibility for the evaluation of the Bank's market position and the market, and shall do your own analysis and form your own views or opinions on the future performance of the Bank's business. Any decision (if any) to buy any securities based on the proposed offering of such securities shall be made exclusively on the basis of the information contained in the offering circular or the prospectus prepared for the concerned offering.



Unit: RMB100 million

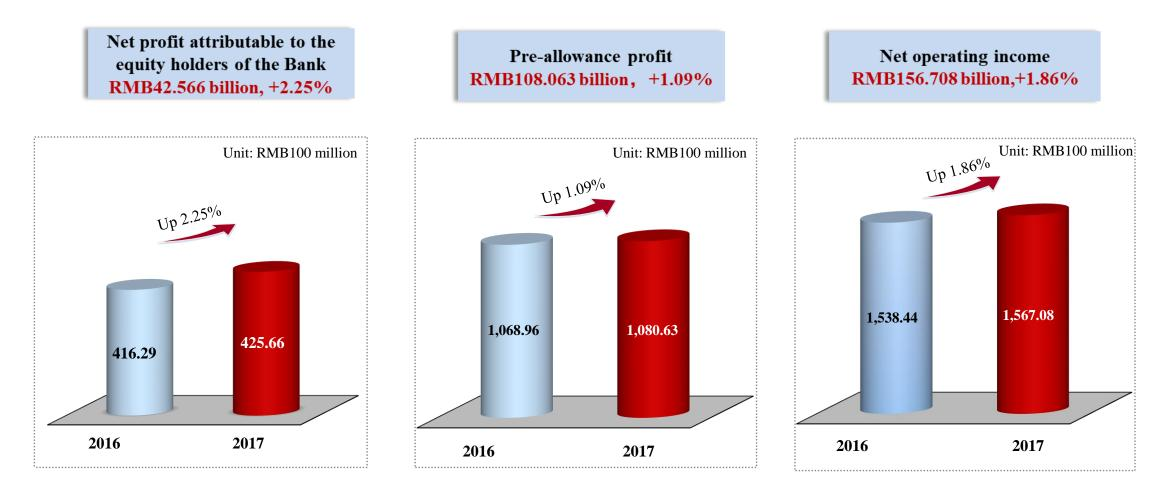
I. Profit indicators	2017	2016	Year-on-year change	Increase/decrease
1.Net profit attributable to the equity holders of the Bank	425.66	416.29	9.37	2.25%
2.Pre-allowance profit	1,080.63	1,068.96	11.67	1.09%
3.Return on average assets (ROA)	0.74%	0.76%	Ι	Down 0.02 percentage point
4.Return on average equity (ROE)	11.67%	12.58%	Ι	Down 0.91 percentage point
5.Net operating income	1,567.08	1,538.44	28.64	1.86%
II. Asset quality indicators	End of 2017	End of 2016	Year-on-year change	Increase/decrease
1.Balance of non-performing loans (NPLs)	536.48	485.80	50.68	10.43%
2.NPL ratio	1.68%	1.69%	Ι	Down 0.01 percentage point
3.Allowance coverage ratio	169.44%	155.50%		Up 13.94 percentage points
4. The ratio of allowance for impairment of loans to total loans	2.84%	2.62%		Up 0.22 percentage point
III. Scale indicators	End of 2017	End of 2016	Year-on-year change	Increase/decrease
1.Total assets	56,776.91	59,310.50	-2,533.59	-4.27%
2.Loans to customers	31,968.87	28,779.27	3,189.60	11.08%
3.Deposits from customers	34,076.36	36,392.90	-2,316.54	-6.37%
IV. Regulatory indicators	End of 2017	End of 2016	Year-on	-year change
1.Capital adequacy ratio	11.65%	11.98%	I	Down 0.33 percentage point
2.Core tier-one capital adequacy ratio	8.49%	8.64%	Ι	Down 0.15 percentage point
3.Liquidity coverage ratio	97.98%	91.12%		Up 6.86 percentage points







(1) Net profit, pre-allowance profit and net operating income all continued to grow





(2) Return for shareholders indicators recorded narrowing declines and shrinking gaps between the Bank and its peers

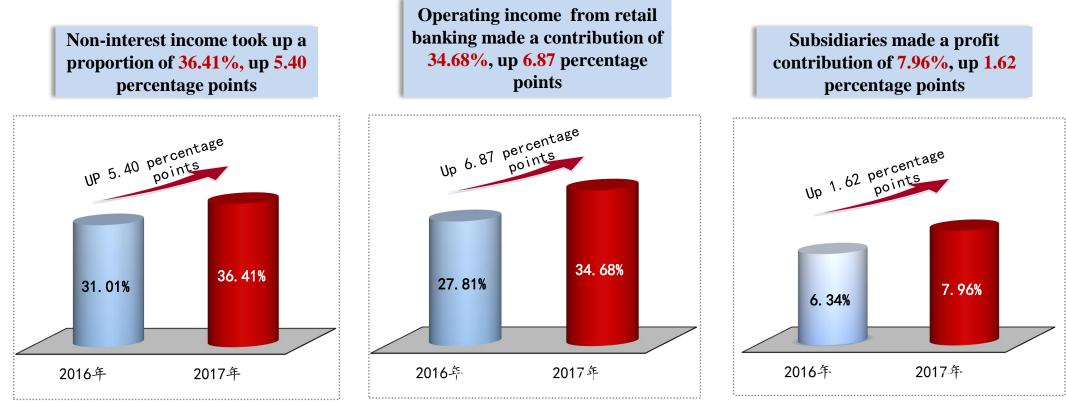
Return	for shareho	lders indicat	ors: narrow	ing declines	
Item	2017	2016	2015	2017 compared with 2016	2016 compared with 2015
1.Return on average assets (ROA)	0.74%	0.76%	0.90%	Down 0.02 percentage point	Down 0.14 percentage point
2.Return on average equity (ROE)	11.67%	12.58%	14.55%	Down 0.91 percentage point	Down 1.97 percentage points

Return for shareholders indicators: shrinking gaps between the Bank and its peers

	Item	Q3 2017	2016
	CITIC Bank	0.81%	0.76%
ROA	Average value of medium-sized listed joint- stock banks	0.94%	0.91%
	CITIC Bank - Average value	-0.13 percentage point	-0.15 percentage point
	CITIC Bank	12.65%	12.58%
ROE	Average value of medium-sized listed joint- stock banks	14.81%	15.04%
	CITIC Bank - Average value	-2.16 percentage points	-2.46 percentage points



(3) Profit structure became even more optimal



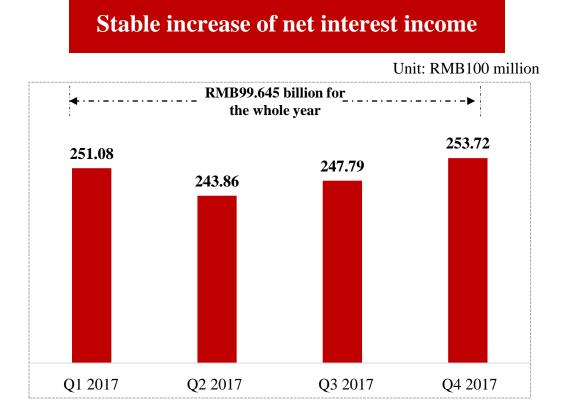
Unit: RMB100 million

Item	2017	2016	Increment	Growth rate
1.Net non-interest income	570. 63	477.06	93. 57	19. 61%
2.Net operating income from retail banking	543. 47	427.84	115. 63	27. 03%
3. Total net profit from subsidiaries attributable to the equity holders of the parent company	33. 87	26. 40	7. 47	28. 30%

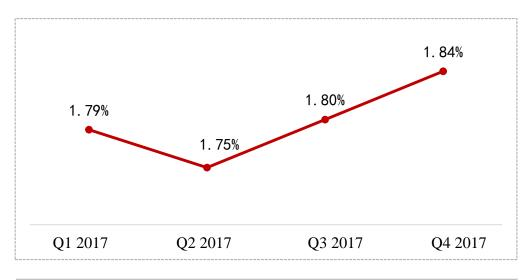
1. Performance overview



(4) Net interest margin started to stabilize and rebound



Quarterly growth of net interest margin

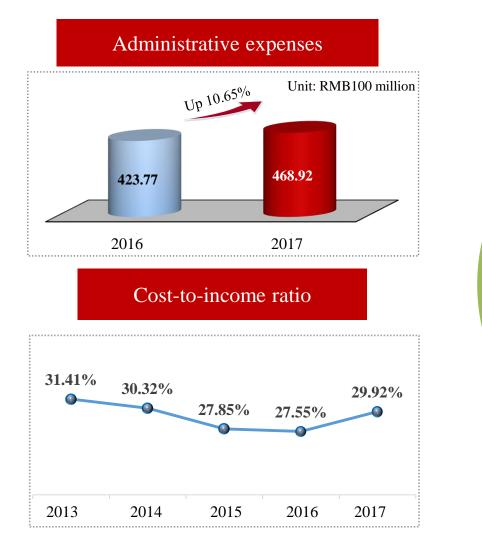


2015	2016	2017
2.31%	2.00%	1.79%

1. Performance overview



(5) Operating costs increased within reasonable range



Increased strategic investment to support development of key businesses

 ✓ Allocated more resources to strategic priorities and areas with high output efficiency, e.g., increased resource input in development of financial technology and credit card business to improve input-output efficiency

Actively reduced sunken costs to lower costs and save expenses

- ✓ Implemented the three-year plan for reducing rentals of business premises, reducing the rental area of existing outlets by 73.7 thousand square meters in 2017
- ✓ Facilitated the "light-style sales-oriented" transformation of outlets, lowering costs via execution of the "reduce cash counters and increase non cash counters in outlets" program, and cut the number of outlet tellers by over 2,000.



(6) Asset quality improved amid stability

Improving trend in asset quality

Item	End of 2017	End of 2016	Change
1. Balance of NPLs	536.48	485.80	10.43%
NPL ratio	1.68%	1.69%	Down 0.01 percentage point
2. Balance of "special mention + non- performing" loans	1,220.32	1,247.99	-2.22%
Ratio of "special mention + non- performing" loans	3.82%	4.34%	Down 0.52 percentage point
3. Loans overdue for more than 90 days/NPLs	109.38%	118.80%	Down 9.42 percentage points

Unit: RMB100 million

Enhancement of risk resilience

Unit: RMB100 million

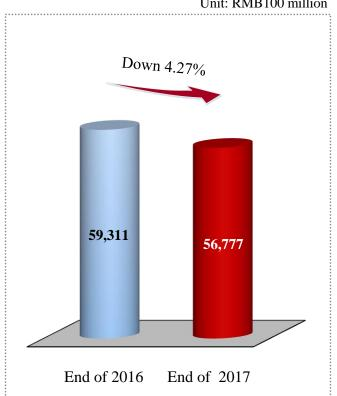
Item	2017	2016	Change
1. Allowance for impairment of loans	501.70	457.15	9.75%
2. NPL principal write-off	353.01	309.52	14.05%
	End of 2017	End of 2016	Change
3. Allowance coverage ratio	169.44%	155.50%	Up 13.94 percentage points
4. Ratio of allowance for impairment of loans to total	2.84%	2.62%	Up 0.22 percentage point



(7) Asset structure was adjusted with impressive results

More reasonable allocation of

Total assets was RMB5,677.7 billion, with **4.27%** reduction from voluntary shrinking of the balance sheet



	Unit: RMB100 million	
Down 4 27		

Item	End of 2017	Increment	Growth rate	Proportion	Change in proportion
Total assets	56,777	-2,534	-4.3%		
Including: 1.Total loans to customers	31,969	3,190	111%	56.3%	Up 7.8 percentage points
2.Total investments classified as receivables	5,341	-5,034	-48.5%	9.4%	Down 8.1 percentage points
3. Total securities investment	9,166	984	12.0%	16.1%	Up 2.3 percentage points
4. Total interbank assets	3,510	-1,957	-35.8%	6.2%	Down 3.0 percentage points

Note: Total securities investment includes trading financial assets, available-for-sale financial assets, held-to-maturity investments and long-term equity investments.

	Unit: RMB100 million				
Item	End of 2017	Increment	Growth rate	Proportion	Change in proportion
1.Balance of corporate loans	19,653	440	2.3%	61.5%	Down 5.3 percentage points
2.Balance of personal loans	12,316	2,750	28.8%	38.5%	Up 5.3 percentage points
Including: (1) Credit card loans	3,337	960	40.4%	10.4%	Up 2.2 percentage points
(2) Home mortgage loans	5,053	721	16.6%	15.8%	Up 0.8 percentage point
(3) Other personal loans	3,926	1,069	37.4%	12.3%	Up 2.4 percentage points

general-category assets

Unit: RMB100 million

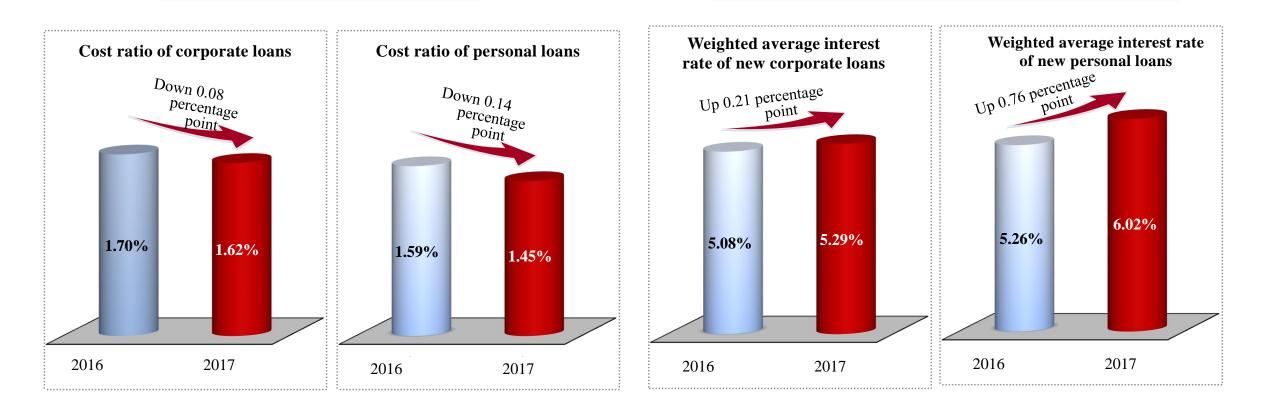
1. Performance overview



(8) Loan and deposit interest management made obvious achievements



Weighted average interest rate of new general loans was 5.48%, up 0.35 percentage point



1. Performance overview



(9) Brand influence continued to grow



- In February 2018, the Bank ranked the 24th among the "Top 500 Global Bank Brands" in terms of brand value.
- In November 2017, *The Banker* magazine of the United Kingdom named the Bank the "Bank of the Year in China".
- In July 2017, the Bank ranked the 25th among the "Top 1,000 World Banks" in terms of tier-one capital.



The Bank received the award for the "Best Syndicated Loan Project in Asia" from The Asia Pacific Loan Market Association (APLMA).

Bank" by Asiamoney.

 \geq

The Bank's amount of M&A projects ranked No. 1 in Thomson Reuters M&A Financial Advisors League Tables

The Bank was named the "Best Corporate and Investment

- Forbes
- In May 2017, the Bank ranked the 78th among the "Top 2,000 Global Enterprises" published by the Forbes magazine.



- In the competition for the 2017 "Excellence in Retail Bank Financial Services Awards" hosted by The Asian Banker, the Bank won the "Award for the Retail Bank Making the Greatest Progress in China and the Asia Pacific Region".
- In the competition for the 2017 Awards for Excellent Transaction Banks in China, the Bank was named the "Best Electronic Transaction Bank".
- The Bank was named the "Best Boutique Private Bank" in the competition for the awards of "the Best Private Banks" organized by Asiamoney.

••••

Among the over 600 members of the interbank forex market, the Bank's financial markets business won multiple honors, including the comprehensive "Best Market Maker" award, the "Best Trading Award" and the "Award for Best Spot Trading".

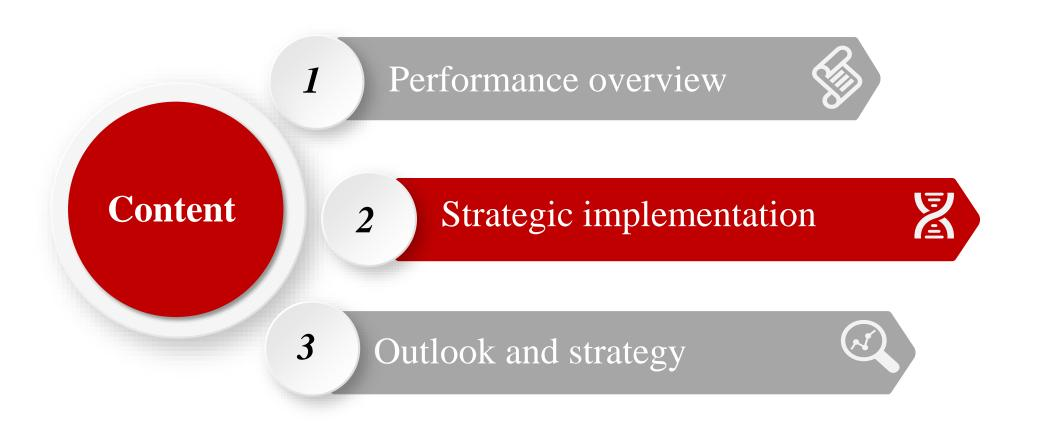


 \geq

- In the 2017 "GYROSCOPE System" released by the China Banking Association, CITIC Bank ranked the 6th among 18 national commercial banks and the 2nd among all joint-stock commercial banks.
- In the assessment of "Financial Competitiveness in Asia in the 21st Century", the Bank was rated the "2017 Premier Commercial Bank of Asia.

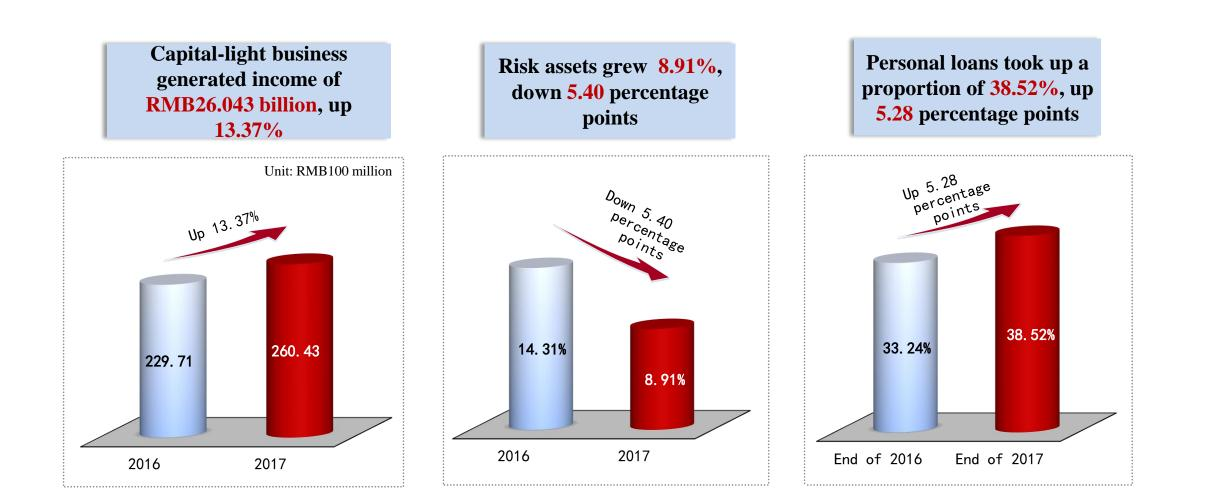






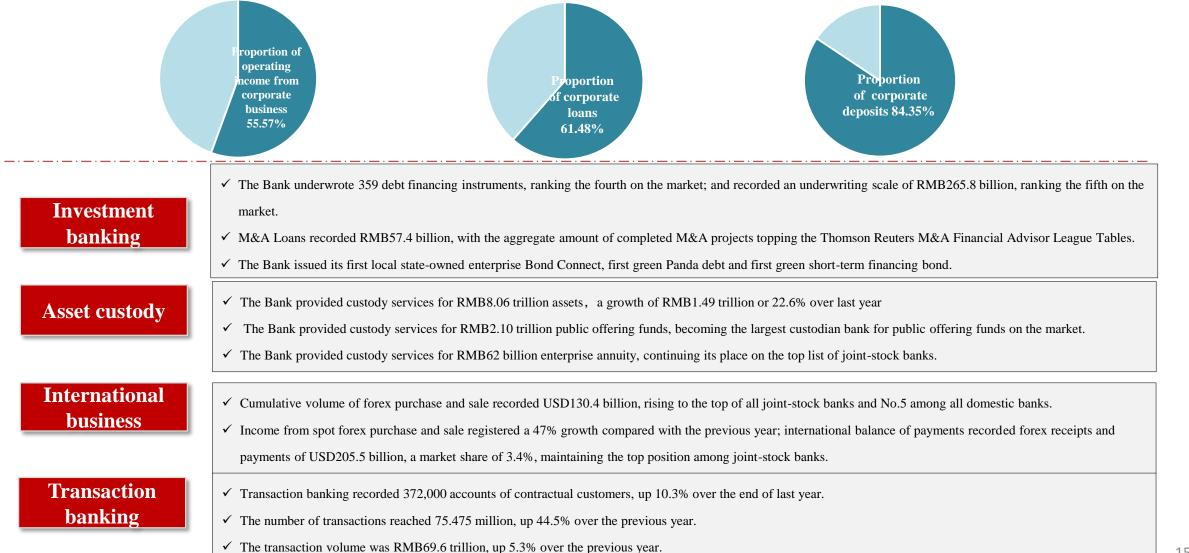


(1) Strategic guidance led to outstanding achievements in light-style development



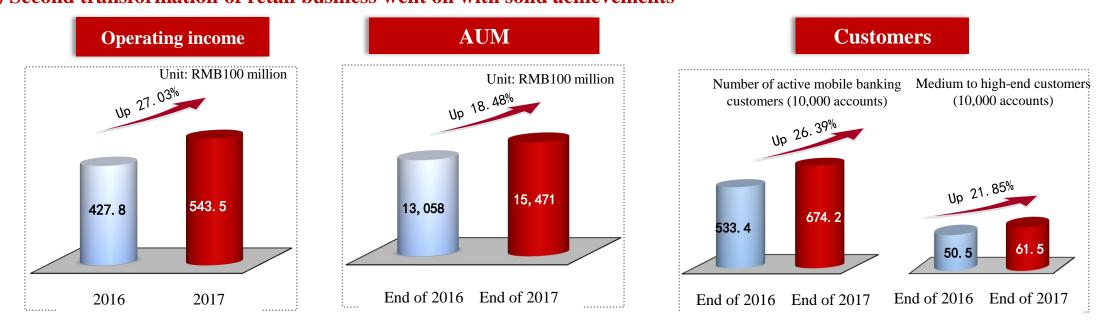


(2) The "One Body Two Wings" structure developed in harmony through transformation and innovation (a) Competitive advantages of corporate banking business were consolidated





(2) The "One Body Two Wings" structure developed in harmony through transformation and innovation —(b) Second transformation of retail business went on with solid achievements



Credit card business: The Bank realized RMB39.07 billion income from credit card business, up 53.2%; issued a cumulative number of 49.57 million credit cards, an increase of 32.6% over the end of the previous year, including an incremental number of 12.19 million, representing an increase of 74.0%; and recorded total credit card transaction volume of RMB1,492.3 billion, an increase of 38.9%.

Private banking business: The balance of AUM from private banking customers was RMB402.5 billion, an increase of 25% over the end of the previous year. Income from capital-light business was RMB1.6 billion, up 69% from last year, accounting for 26% of total income from capital-light business in the retail banking segment, up 10 percentage points over the previous year.

Going abroad financial services: This business segment served customers by 3 million person-times and brought about 420,000 accounts of new retail customers. The Bank introduced the "CITIC Bank Global Visas" program providing customers with agency visa services that covered 70 countries.

Xinjin Bao business: The product recorded 4.78 million accounts of contractual customers, up 70.2% over the end of last year; and had RMB87.2 billion existing business volume, a growth of 111.4% over the end of last year.



(2) The "One Body Two Wings" structure developed in harmony through transformation and innovation (c) Financial markets business became more competitive.

Against the backdrop of "deleveraging" and "strong regulation", the Bank actively promoted the transformation of its financial markets business with the objective of shifting from scale expansion to quality improvement, from holding for profit to trading for profit and from product marketing to customer management. It improved the product and service systems and strengthened product innovation, achieving relatively fast growth of both traditional and emerging businesses.

Financial markets business:

- The Bank completed forex market making transactions of USD1.68 trillion, a growth of 28% year on year. Among the over 600 members at the interbank forex market, the Bank ranked the top in terms of spot comprehensive market making.
- ✓ Total money market transaction volume of the Bank recorded RMB14.85 trillion.

Interbank business:

- The "CITIC Interbank +" platform, the interbank financial service platform that the Bank built with priority efforts, gradually enriched its online products and covered the whole country with its services, recording total transaction volume of RMB1,288.3 billion.
- ✓ The proportion of electronic bills accounted for 98.52% of the total, representing an increase of 15.52 percentage points over the end of last year, which was higher than the average level of the domestic banking industry.

Asset management business:

- The scale of all wealth management products issued by the Bank was in the amount of RMB1.19 trillion, an increase of 15.6% over the end of the previous year, of which the scale of non-risk-bearing products was RMB952.8 billion, representing an increase of 16.3%.
- It the Bank successfully rolled out the first "Tiantian Bao" product that supported 7 × 24 redemption. The Bank pioneered the industry by launching the "CITIC Bank Manager Prosperity Index", further upgrading the market influence of its asset management brand.

2. Strategic implementation



(3) Integration and internationalization made new breakthroughs via synergistic development

New fruits of group synergy

The influence of the CITIC Alliance Fleet grew further. The Bank provided enterprises with comprehensive finance of RMB609.5 billion, in conjunction with CITIC Group's financial and non-financial subsidiaries by means of balance-sheet loans, bond underwriting, equity investment, financial leasing and various types of funds.

In-depth promotion of synergy with subsidiaries

- CITIC Financial Leasing maintained its industry leader position in the clean energy field, successfully established an asset valuation system for new energy power plants and became the largest photovoltaic power plant holding and leasing company in the industry.
- □ The Bank collaborated with CNCBI and CNCB Investment on 116 cross-border projects with the cooperation scale reaching RMB310.4 billion, an increase of 186% over the previous year.

Faster arrangements for internationalization

- □ The Bank actively expanded its overseas business platforms, obtaining approval for establishing its Hong Kong branch and pushing forward preparation work for the establishment of its London and Sydney branches in an orderly manner.
- □ The Bank concluded equity transaction agreements with JSC Halyk Bank of Kazakhstan and other relevant parties, the first Chinese joint-stock bank to acquire a bank in Kazakhstan.



(4) Science and technology	drove forward innovative development with exhibition of initial vitality
(4) Science and teenhology	1. Completed the IT system for total-process three-dimensional prevention and control The Bank built the new-generation credit business management system covering all customers, all products, all processes and all business units; achieved full coverage of operational risk and real-time risk warning and blocking for e-banking transactions; Over 600 transactions with total value of RMB 260 million were blocked; applied the Internet of Things technology for collateral management, which only needed 1% of the time than previously needed.
	2. Made more diverse and mature application of data warehousing + big data The big data platform covered 16 types of technical components and 18 types of business applications. It strongly supported risk modeling, liquidity management, management accounting, customer marketing, anti- money laundering and anti-fraud; and big data marketing brought along a 70% growth in retail customer AUM.
Science & technology for growth	3. Actively piloted the application of new technologies such as artificial intelligence and blockchain The Bank rolled out "CITIC Robo-Advisor", its own smart investment product; launched China's first L/C application alliance based on blockchain technology in the field of trade finance, which already attracted many of its peers to join and recorded a transaction volume of over RMB1 billion; and created the "CITIC Transfer Chain" for transfer of credit lines.
	 4. Made new breakthroughs in basic technology research Independent research and development of distributed databases applicable to banking business achieved breakthroughs and obtained validation, which will be applied to the transformation of the technology platforms of the Bank's core business system; the IAAS and paas platforms were completed, helping save nearly RMB

100 million per year only in hardware investment; and new technologies such as face and fingerprint recognitions were maturely applied in multiple scenarios.

5. Focused on building an open and cooperative ecosphere

The Bank built three open platforms, i.e., mobile finance, transaction + and interbank +; implemented CITIC Group's "Internet +" strategy, actively deployed the "CITIC Alliance", connected with CITIC Group's billion-level customers and massive data and created new value and service experience for customers.



(5) The risk defense lines got a firmer footing through in-depth promotion

1. Construction of a risk culture was promoted on all fronts

- Continued to promote the construction of a compliance and risk culture and implemented the "all-round, total-process and all-employee" risk culture system.
- Organized more than 2,000 events centering around the construction of a "Safe CITIC Bank" such as training/communications, whistle-blow education and case-based teaching, wrote 103 typical cases and completed more than 3,100 risk inspections.

3. Strong guidance of credit polices helped business structure optimization

- Credit policies greatly guided business. In the past three years, the proportion of loans to industries which the Bank actively supported increased by 23 percentage points; to A-rating customers, increased by 20.7 percentage; Proportion of branch loans with good asset quality and higher return increased by 4.3 percentage points; and credit granted to strategic branches and key areas took up 86% of the total.
- □ After 2015, asset quality for customers who were granted credit for the first time was good. In the past three years, incremental loan balance was over RMB 700 billion with only 0.14% of NPLs and 0.47% NPLs plus special mention loans.

Risk Management

2. The risk management system was reinforced on all fronts

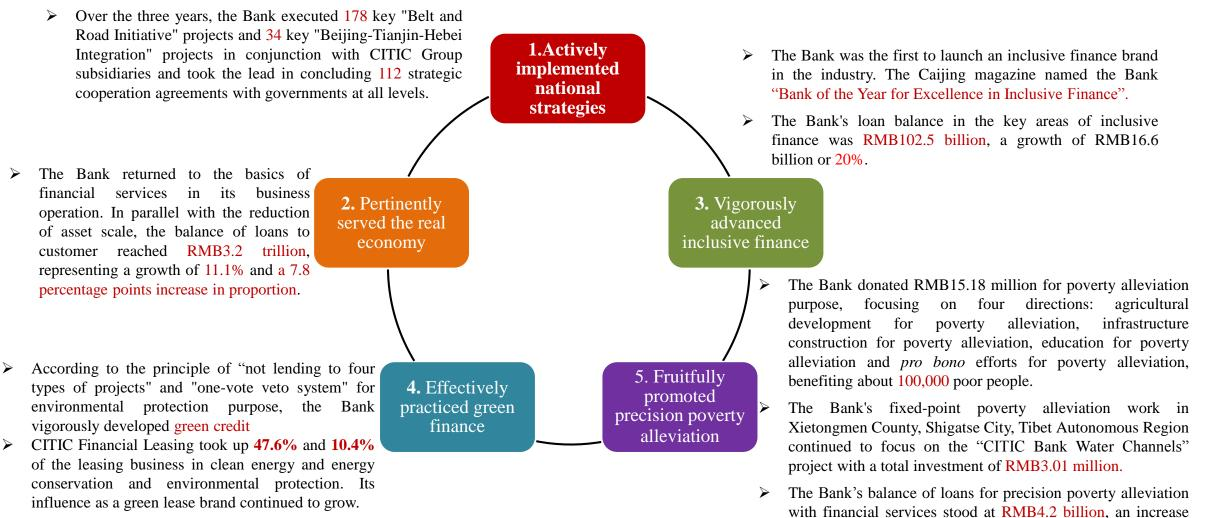
- Implemented the risk management responsibilities of Defense Line 1 and practiced the pre-lending and post-lending processes with the front office embedded therein.
- Optimized 13 internal measurement models, and the internal measurement system was fully applied to all business procedures in the corporate and retail banking.
- Improved risk management polices in businesses like asset management and bond investment; completed the 33 key procedures rearrangement, and revised over 20 major risk management rules.

4. Accountability for non-performing assets was pursued with a tougher hand in all aspects

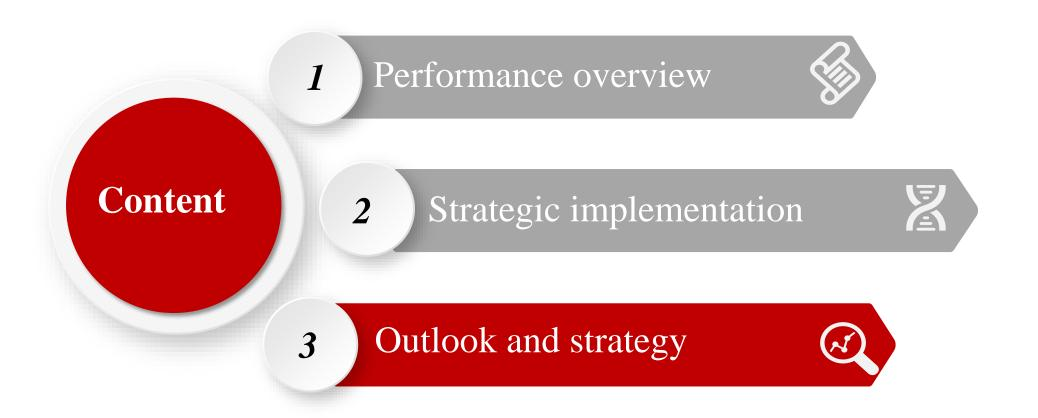
- Continued to reinforce the disposal of non-performing assets, cumulatively disposing RMB66.0 billion non-performing assets in 2017, of which RMB28.6 billion was recovered RMB1.5 billion, which were written off previously, were collected.
- Set up a system for active management of problem assets, strengthened accountability mechanism, and implemented the policy of lifelong prosecution for loan management, and those who were accountable for NPLS need to leave the post to do full-time loan collection.



(6) Performed social responsibilities with great courage and better results









(1) Economic and financial development trends



China's comprehensive opening up of economy



More coordinated regional development



Promotion of high-quality development at a quicker pace



Booming active financial markets



Unstoppable wave of financial technology



Returning to the basics of financial services

8

Overlapping of diverse financial risks



"Tight regulation and heavy penalty" to stay as a normal phenomenon

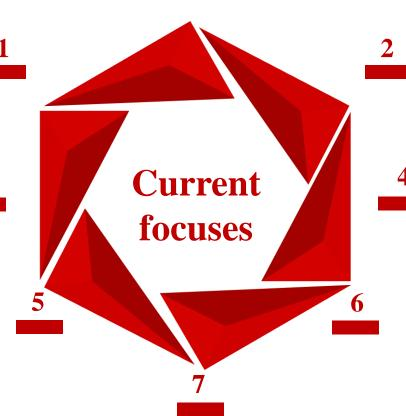


(2) Current focuses

As financial deleveraging and rectification of market chaos continue to go further, banks are returning to the basics of financial services in their operation.

With market interest rates most probably to remain high, tight liquidity will prevail in banks.

The coming new regulations on asset management will require banks to "abandon rigid repayment, eliminate embedded products and sub-contracts, ensure no mismatch and launch NAV products", challenging asset management business to transform for development.



Banks face higher requirements on comprehensive risk management:

- Market liberalization of interest rates and greater two-way fluctuations in exchange rates make it harder to manage market risk.
- Neutral to tight market liquidity plus more stringent regulatory requirements makes it harder to manage liquidity risks.

Banks are speeding up their arrangements in internet finance while financial technology penetrates and applies to all aspects of business management, driving forward innovation of development models

With growing coordination in financial regulation, the prevention of cross-cutting financial risks is placed on the agenda.

 \succ Implementation of the new standard on financial instruments changes the credit risk management model.

 \succ With the implementation of the new deal relating to regulation of allowances, banks will accelerate their disposal of non-performing assets and further consolidate asset quality to better serve the real economy.

3.Outlook and strategy



(3) New positionings for strategic development

Vision:

To become a responsible unique enterprise that offers the best comprehensive financial services with dignity and a human touch

Mission:

To create value for customers and seek happiness for employees;

To make profit for shareholders and perform social responsibility

Overall positioning	Become the enterprise offering the best comprehensive financial services
Business positioning	Gradually shift from "One Body Two Wings" to "Troika"
Regional positioning	Adhere to differentiated echelon-specific development
Sector positioning	Understand when to advance and when to retreat as well as what to support and what to control so as to actively expand business into industries lightly dependent on economic cycles
Customer positioning	Place return for high-value customers and inclusive services on an equal footing
Product positioning	Place "foundation consolidation" and "greater innovation" on an equal footing
Channel positioning	Online, offline, customer service and cross-sector "four in one"



(4) Work priorities in 2018

Pursue	1 Accelerate turnover and expand management of asset flows to promote light-style development of asset business
	2 Acquire more customers and cement the foundation for growth of deposits to achieve high-quality stable growth of liability business
progress	3 Focus on unique characteristics, consolidate existing advantages and create new strong points to build differentiated competitive edges
amid	4 Clarify positionings and implement policies in differentiated ways with precise efforts to promote differentiated regional development
	5 Control risks and place management of incremental risks and resolution of existing risks on an equal footing to enhance the capability for active risk control
stability	6 Reinforce compliance and conduct business in a lawful and prudent manner to construct a "Safe CITIC Bank"



